



Preparing Financial Statements Highlights (FSH)

Published Sep 2022

All rights reserved. No part of this publication may be produced or transmitted in any form or by any means, including photocopying and recording, without attributing the publication to the Accounting and Corporate Regulatory Authority (ACRA) of Singapore and shall be restricted to non-commercial use only.

Who will prepare Financial Statements Highlights (FSH)?

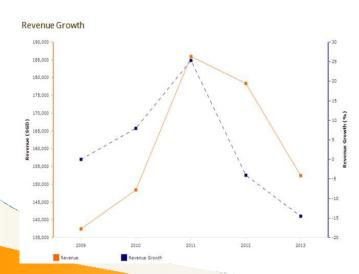


Type of Company	Filing of Financial Statements
Public / Private companies (limited/unlimited by shares), except those under (a) and (b)	Full set of XBRL financial statements
(a) Specific companies, i.e. commercial banks, merchant banks, licensed insurers, finance companies regulated by MAS	<u>Financial statements highlights (FSH)(XBRL)</u> + PDF copy of financial statements
(b) Companies allowed by law to prepare accounts in accordance with accounting standards other than SFRS, SFRS(I), SFRS for Small Entities and IFRS	FSH (XBRL) + PDF copy of financial statements
Solvent exempt private companies (EPCs)	Exempted from filing financial statements, but are <u>encouraged</u> to file with following options: - Full set of XBRL financial statements; or - <u>FSH (XBRL)</u>
Insolvent EPCs	Option of: - Full set of XBRL financial statements; or - <u>FSH (XBRL)</u> + PDF copy of financial statements
Companies limited by guarantee	PDF copy of financial statements (XBRL filing not required)
Foreign companies and their local branches	PDF copy of financial statements (XBRL filing not required)

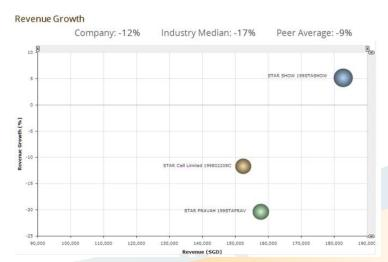


Financial Statements Highlights (FSH) are salient financial and nonfinancial information and comprise of approximately 50 data elements.

For you to experience the business value of XBRL enabled data, ACRA is offering the Free Data Analysis (FDA) report which can be accessed by all users at the BizFin^x portal.



Trend analysis of company's performance over time



Benchmarking performance against 6 peer companies and industry median



Step 1: Download BizFin^x Preparation Tool ("prep tool") Note (a).

Step 2: Fill in scoping questions and generate templates in the prep tool

Step 3: Complete the templates in the prep tool

Step 4: Validate in prep tool and clear off errors

Note (a): The prep tool is an offline tool, free-of-charge, and made available by ACRA for preparation of XBRL files

Step 2: Fill in scoping question and generate templates



Fin ^x Preparation Tool		·- D
Name of Company (as registered in BizFile)	TEST COMPANY PTE. LTD.	
Unique Entity Number	19900000A	
Whether company is filing full set of financial statements in XBRL or financial statements highlights	Financial statements highlights	
Nature of Reporting Company Filing Financial Statement Highlights	Solvent EPC	
Type of Accounting Standard Used to Prepare Financial Statements	SFRS	
Type of Company During Current Period		
Current Period Start Date	01-01-2016	
Current Period End Date	31-12-2016	
Taxonomy Version	FSH_General_2016_v4.1	
		E
Whether company is preparing financial statements for first time since incorporation 🏸	No	
Prior period start date	01-01-2015	
Prior period end date	31-12-2015	
Whether financial statements are audited	Yes	
Nature of financial statements - Company level or consolidated	Consolidated	
Description of presentation currency	Singapore, Dollars	
Level of rounding used in financial statements	Actual	
Whether there are restatements to comparative amounts	No	
Whether there are reclassifications to comparative amounts 🥂	No	
Whether there are changes to comparative amounts due to other reasons	No	
Type of statement of financial position	Current and non-current	
Whether company (or group if consolidated accounts are prepared) has more than 50 employees	Yes	
How was XBRL file prepared	In-house	
Designation of preparer	Others	

Fill in scoping questions

Click "Proceed" to generate templates for Financial Statements Highlights Proceed

Step 3: Complete the templates



Template	Information for Submission
Filing information	Basic info about company and info on the presentation of financial statements
Statement by directors and independent auditors' report	Info within statement by directors and independent auditors' report
Statement of financial position	Basic info within statement of financial position E.g. Total assets, total current assets
Income statement and statement of cash flows	Basic info within income statement and statement of cash flows E.g. Revenue, net cash flows from operating activities

- Provide information according to what is reflected in your financial statements
- Fields indicated with * are mandatory and should be submitted with a value. Leave other fields blank if they are not applicable

Step 4: Validate (in BizFin^x Preparation Tool)



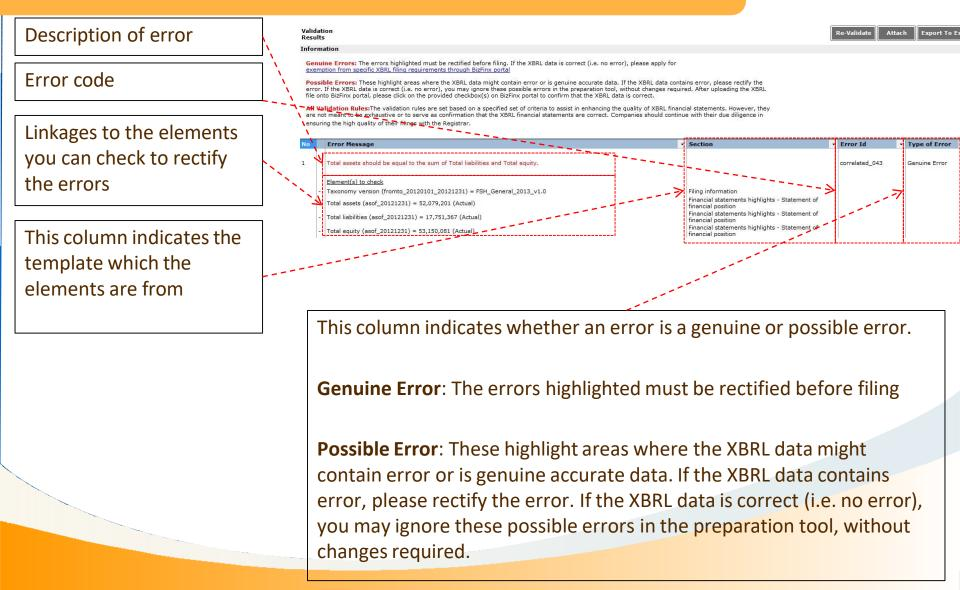
Click "Validate" button within Tool Box to validate your file

Templates		L	8
Save	AGM	REV	XBRL
Import			NBRL
Company labels field		₩	#
Note Number field		Ħ	₩
Note-text block			3
Footnotes			-
Reorder		0	0
Custom Date Options	0	Ø	3
Company		0	3
Untagged Row	ቹ∎s	ŧ≡ ^А	ŧ
Decimal		+	-
Rules Repository		↑	•
TOOLBOX MAPPING ASSISTANT SOURCE PREV	IEW	VALID	ATE

TOOL BOX

Step 4: Validate (in BizFin^x Preparation Tool)

ACCOUNTING AND CORPORATE REGULATORY AUTHORITY



Step 5: Save as XBRL



When you have completed your preparation and are ready to file your XBRL file, click "XBRL" button within Tool Box to save your XBRL file

TOOL BOX	<		
Templates		0	8
Save	AGM	-R	XBRL
Import			
Company labels field		Ħ	Ť
Note Number field		₩	Ť
Note-text block		F	8
Footnotes		Ē	- 0
Reorder		0	U
Custom Date Options	0	Ø	8
Company		0	8
Untagged Row	₩ <mark>≣</mark>	≭≣^	ŧ
Decimal		+	-
Rules Repository	F		
TOOLBOX MAPPING ASSISTANT SOURCE	PREVIEW	VALID	ATE

Step 6: Validate and Upload (using BizFin[×] Preparation Tool)



- 1. Perform Step 1 to Step 4
- 2. Click on "Upload" button in the menu bar



- 3. Enter the name of person uploading the XBRL file (Mandatory) and the email address to receive the validation results (Mandatory)
- 4. Click on "Validate & Upload" button.
- 5. In the "Portal Validation Result" window select the checkbox^(b) (if enabled) and click on "Acknowledge" button.

ſ	Whether File Is Uploaded to Portal: No		
	☑ I confirm that the XBRL data is accurate.	Acknowledge and Upload	Download Portal Review Copy Attach Export To Excel
	Information		
	Your XBRL file has no validation error. You may procee	d to upload the file to BizFinx portal.	^

Note (b): The checkbox will be enabled only if the XBRL file does not have any genuine error or all genuine errors have been granted exemption.

Step 7: Submit as part of Annual Return



Financial Statements				
a maneral series maner				
 Full set of financial statements Financial Statements Highlights 				
Note : For financial information in X	BPL pot unloaded to BizFile			
 Please click on the Go to BizFi 			VODI	
 Please click on the Go to BizH Click on Refresh Page to show 		information im-	ADRE	
- eller of herear ruge to anon	the appointed the		Select "Fina	ncial Statements
Refresh Go to BizFin			Highlights"	option and XBRL file
Note : For financial information in X	BRL that have been uploade	d to BizFile		ithin Annual Return
 If you had successfully uploaded 				
 To viou the unloaded file ale 				
 To file the selected uploaded file. piek 	ase click on the Financial P file with this AR, please clic			nder Select column
				nder Select column Select
To file the selected uploaded : S/No Nature of Financial	file with this AR, please clic	ck on one of the	radio buttons u	
 To file the selected uploaded s S/No. Nature of Financial Information 	file with this AR, please clic	ck on one of the	radio buttons u	
To file the selected uploaded s No. Nature of Financial Information No data to display. Financial Statements in PDF	file with this AR, please clic	ck on one of the	radio buttons u	
To file the selected uploaded s S/No. Nature of Financial Information No data to display. Financial Statements in PDF NOTE:	file with this AR, please clic	ck on one of the	Pradio buttons u	Select ,
To file the selected uploaded s No. Nature of Financial Information No data to display. Financial Statements in PDF	file with this AR, please clic Financial Period End tements as tabled at the A0	ck on one of the	Pradio buttons u	Select ,
 To file the selected uploaded in S/No. Nature of Financial Information No data to display. Financial Statements in PDF NOTE: Attach full set of financial statements 	file with this AR, please clic Financial Period End tements as tabled at the AG with holding an AGM.) t exceed 5MB, please attack	ck on one of the Uploaded by GM (or sent to s h it in Attachme	radio buttons u Date hareholder, in th	Select •
 To file the selected uploaded if S/No. Nature of Financial Information No data to display. Financial Statements in PDF NOTE: Attach full set of financial static company which has dispensed (If the document size does not 	file with this AR, please clic Financial Period End tements as tabled at the AG with holding an AGM.) t exceed 5MB, please attack	ck on one of the Uploaded by GM (or sent to s h it in Attachme	a radio buttons u Date hareholder, in th	Select



End